





YOUR HOUSING AID FOR 2023 For students in non-Crous-run student residences



Your 2023 student housing allowance Student living in a non-CROUS residence You are an ongoing student You are living in a University Residence not managed by the Crous You may be eligible for a housing allowance

GO TO THE CAF.FR WEBSITE TO ENTER YOUR ONLINE APPLICATION FOR HOUSING ALLOWANCE

You will first need to open a bank account in France. Remember to:

If you are a foreign student, before proceeding with your online housing allowance application, make sure you have the following documents available:

- Proof of your identity and civil status (national ID card or passport and birth certificate)
- if you are a European Union citizen: school certificate, copy of your European Health Insurance Card,
- if you are a student from a country outside the European Union: copy of your valid French residence permit.
- · Bank account details (RIB).
- Amount of your resources.
- Proof of residence signed by your landlord (if this is requested at the end of the application).

Any supporting documents you have to provide will be listed on the last page of this online application form. You can send your supporting documents via email to the Mon Compte space on the caf.fr website, or via the Caf - Mon Compte smartphone application. Before beginning your online application, you can estimate the amount of your housing allowance in the heading "Les services en ligne: estimer vos droits".

IMPORTANT INFORMATION

- Apply for your housing allowance as soon as you enter the accommodation.
- The housing allowance entitlement will become active the month after you move in. For instance, if you move in September and you register your application straight away, you will start to receive housing allowance as of October. Your first housing allowance instalment will be paid between the 5th and 10th November.

September

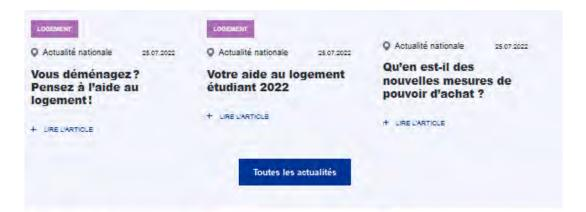
Date of entry into the accommodation

October

Start date of entitlement to a Caf ALE

November

October ALE paid between 5th and 10th November.



Bonjour, comment la Caf peut vous aider?

Quelle que soit votre situation nous pouvons vous aider











Que souhaitez-vous faire aujourd'hui?









tDom&origine=drupal



Click on the heading



« Demander une prestation »

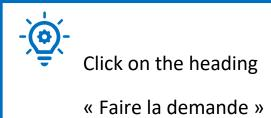
Accueil > Mes services en ligne > Faire une demande de prestation

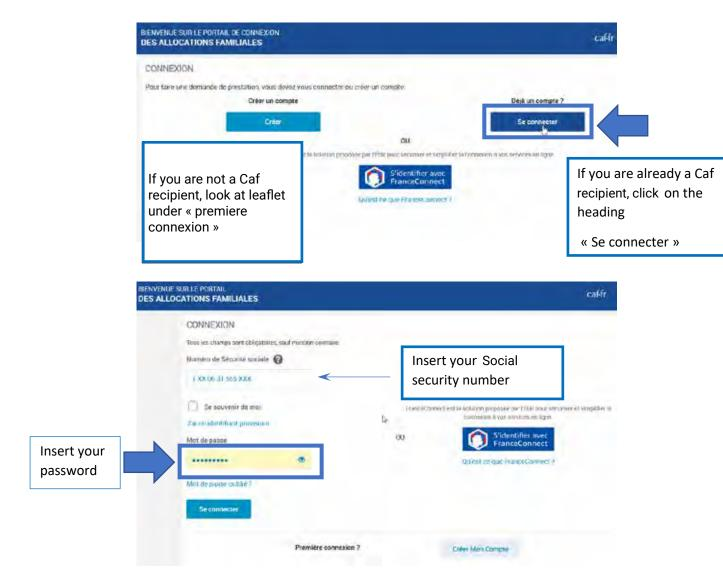
Faites une demande de prestation en ligne



Aide au logement







ESSENTIAL SUPPORTING DOCUMENTS

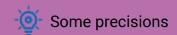
If you are a foreign student, before proceeding with your online housing allowance application, make sure you have the following documents available:

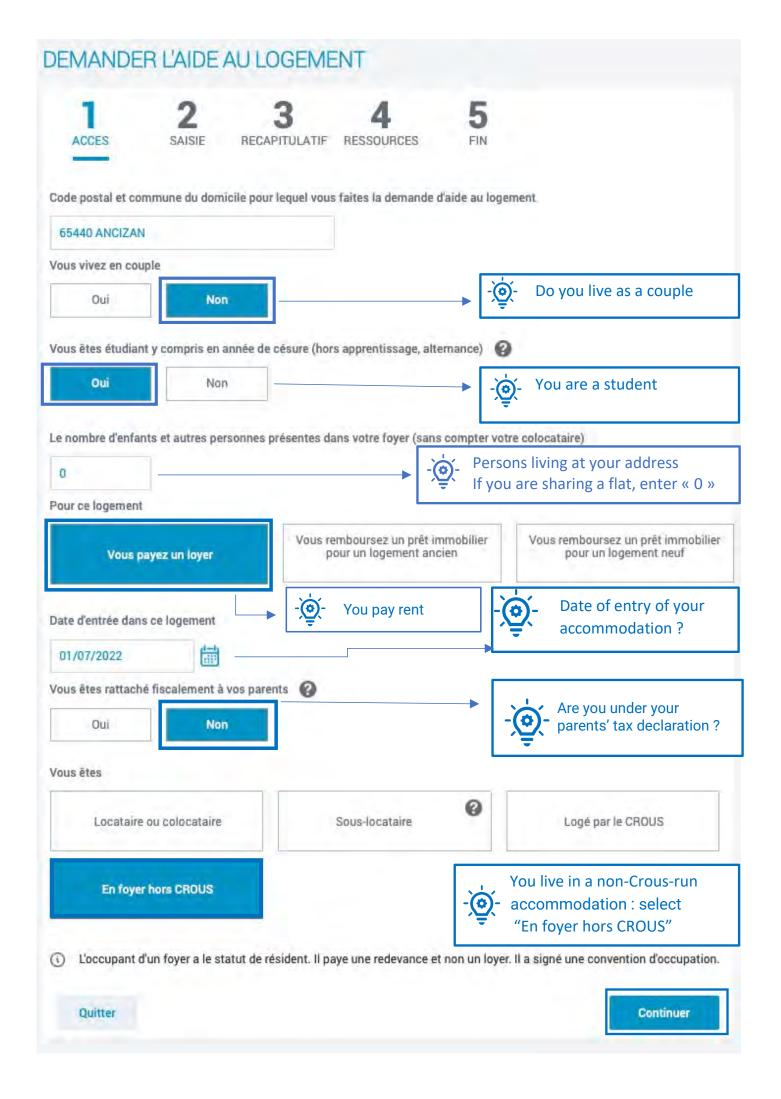
- Proof of your identity and civil status (national ID card or passport and birth certificate)
- if you are a European Union citizen: school certificate, copy of your European Health Insurance Card,
- if you are a student from a country outside the European Union: copy of your valid French residence permit.

You can send your supporting documents via email to the Mon Compte space on the caf.fr website, or via the Caf - Mon Compte smartphone application

STEPS IN MANAGING YOUR ONLINE APPLICATION

Step 1 « ACCESS »
Enter all necessary information as requested





Step 2 « Data entry » Enter the information on your situation. Your contact details, your ressources and your accommodation

DEMANDER L'AIDE AU LOGEMENT

ACCES

2

3 RECAPITULATIF 4 RESSOURCES 5



Cette demande vous prendra environ 20 minutes



Pour calculer votre droit, nous avons récupéré vos ressources nettes imposables auprès des Impôts, de votre employeur et des organismes sociaux mais la CAF ne peut pas récupérer automatiquement certaines ressources que vous devez déclarer.

Avant de commencer, vous avez besoin des éléments suivants :

- Attestation du CROUS disponible sur le service Cité-U de votre Crous accessible depuis le portail « Mes services »:
- En l'absence de numéro de sécurité sociale vos derniers revenus sur une période d'un an;
- Montant de la pension alimentaire versée ou reçue, frais réels / professionnels déclarés l'année précédente;
- Pour les travailleurs indépendants vos deux derniers avis d'impositions;
- En cas de patrimoine supérieur à 30 000 euros vos relevés de comptes, l'avis d'imposition, taxe d'habitation, taxes foncières;
- Relevé d'identité bancaire ou postal.



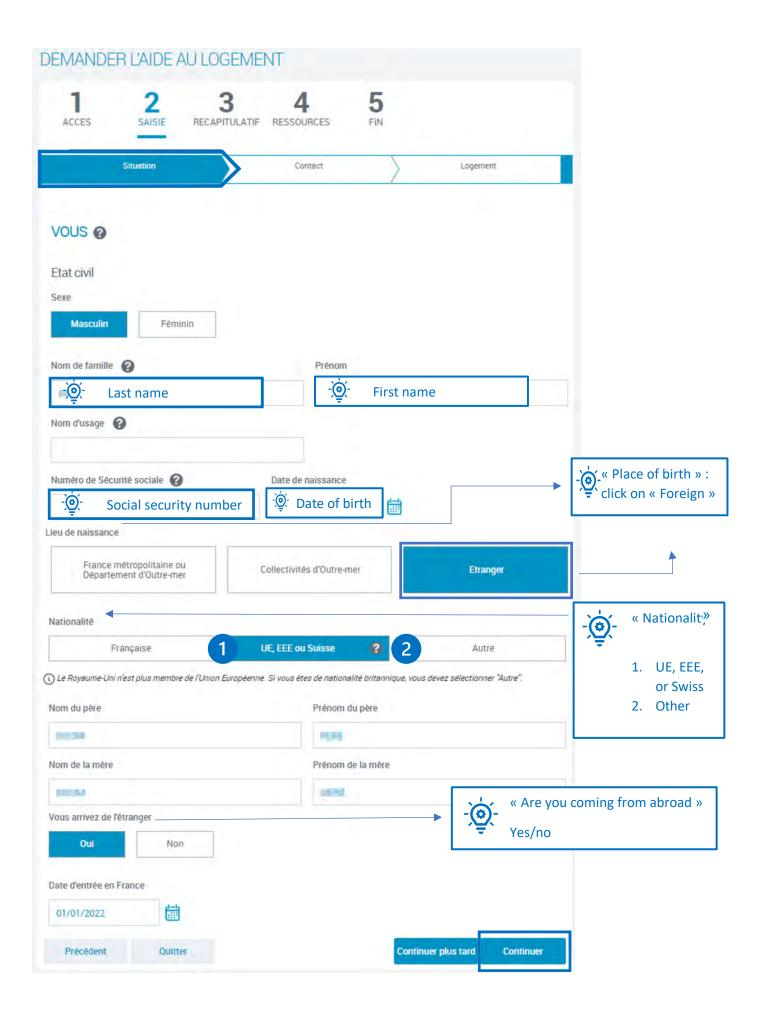
En fin de démarche, vous aurez

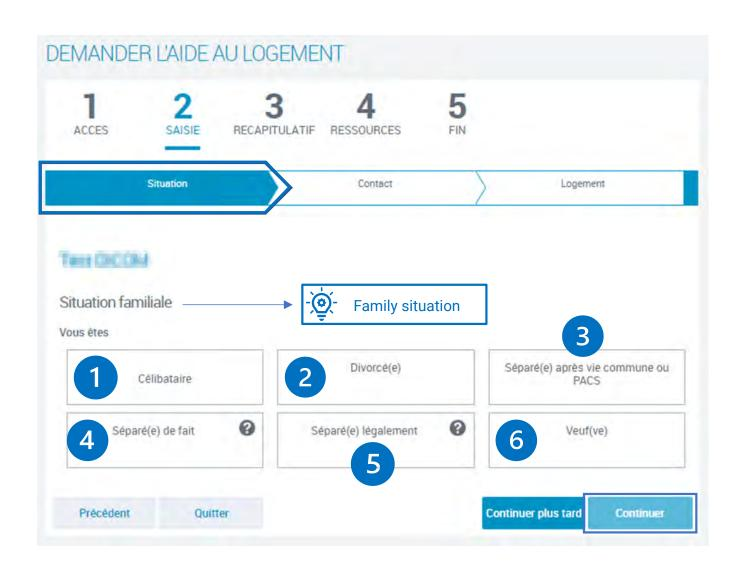
- · le récapitulatif des informations saisies ;
- si besoin, la liste des pièces justificatives à fournir plus tard.

Quitter

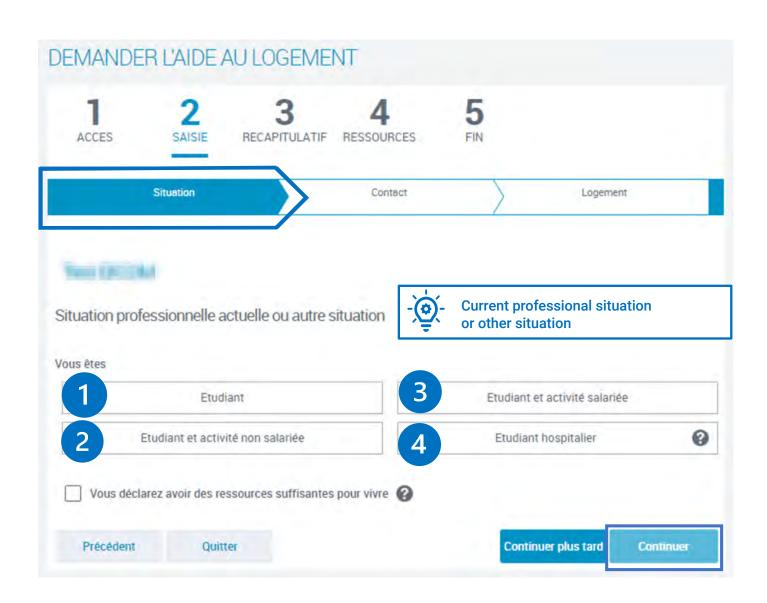
Continuer plus tard

Continuer











Are you

- 1. Student
- 2. Student and employed
- 3. Student and self-employed
- 4. Hospital student

